CONCORD BIOTECH LIMITED

B-1601-1602, B-wing Mondeal Heights, Iskcon Cross Road, S. G. Highway, Ahmedabad-380015, Gujarat. Phone: +91-79-68138700 Fax: +91-79-68138725 CIN No.: L24230GJ1984PLC007440

Email ID: complianceofficer@concordbiotech.com

August 10, 2024

To

The Manager, Listing Department

National Stock Exchange of India Ltd.

Plot No. C/1 G Block,

Bandra-Kurla Complex, Bandra (East),

Mumbai -400 051 Symbol: CONCORDBIO To

General Manager, Listing Department

BSE Limited

Phiroze Jeejabhoy Towers,

Dalal Street,

Mumbai – 400 001 Scrip Code: 543960

Dear Sir/Ma'am,

Sub.: Investor's Presentation for the First Quarter ended June 30, 2024

Pursuant to Regulation 30 of Schedule III Part A of SEBI (Listing Obligations and Disclosure Requirements) Regulations, 2015," INVESTOR'S PRESENTATION" on Financial Results for the First quarter ended June 30, 2024 is enclosed.

Kindly take the above on records.

Thanking you,

For Concord Biotech Limited

Prakash Sajnani Company Secretary and Compliance Officer M. No. F6242

Encl: As above

Regd. Office & Plant: 1482-1486, Trasad Road, Dholka, Dist. Ahmedabad-382225. (India) Phone: +91-2714-222604, 398200 Fax: +91-2714-222504 Website: www.concordbiotech.com



Safe Harbor

CONCORD BIOTECH

Biotech for Mankind..



This presentation and the accompanying slides (the "Presentation"), which have been prepared by **Concord Biotech Limited** (the "Company"), have been prepared solely for information purposes and do not constitute any offer, recommendation or invitation to purchase or subscribe for any securities, and shall not form the basis or be relied on in connection with any contract or binding commitment whatsoever. No offering of securities of the Company will be made except by means of a statutory offering document containing detailed information about the Company.

This Presentation has been prepared by the Company based on information and data which the Company considers reliable, but the Company makes no representation or warranty, express or implied, whatsoever, and no reliance shall be placed on, the truth, accuracy, completeness, fairness and reasonableness of the contents of this Presentation. This Presentation may not be all inclusive and may not contain all of the information that you may consider material. Any liability in respect of the contents of, or any omission from, this Presentation is expressly excluded.

Certain matters discussed in this Presentation may contain statements regarding the Company's market opportunity and business prospects that are individually and collectively forward-looking statements. Such forward-looking statements are not guarantees of future performance and are subject to known and unknown risks, uncertainties and assumptions that are difficult to predict. These risks and uncertainties include, but are not limited to, the performance of the Indian economy and of the economies of various international markets, the performance of the industry in India and world-wide, competition, the company's ability to successfully implement its strategy, the Company's future levels of growth and expansion, technological implementation, changes and advancements, changes in revenue, income or cash flows, the Company's market preferences and its exposure to market risks, as well as other risks. The Company's actual results, levels of activity, performance or achievements could differ materially and adversely from results expressed in or implied by this Presentation. The Company assumes no obligation to update any forward-looking information contained in this Presentation. Any forward-looking statements and projections made by third parties included in this Presentation are not adopted by the Company and the Company is not responsible for such third party statements and projections.

All Maps used in the presentation are not to scale. All data, information, and maps are provided "as is" without warranty or any representation of accuracy, timeliness or completeness



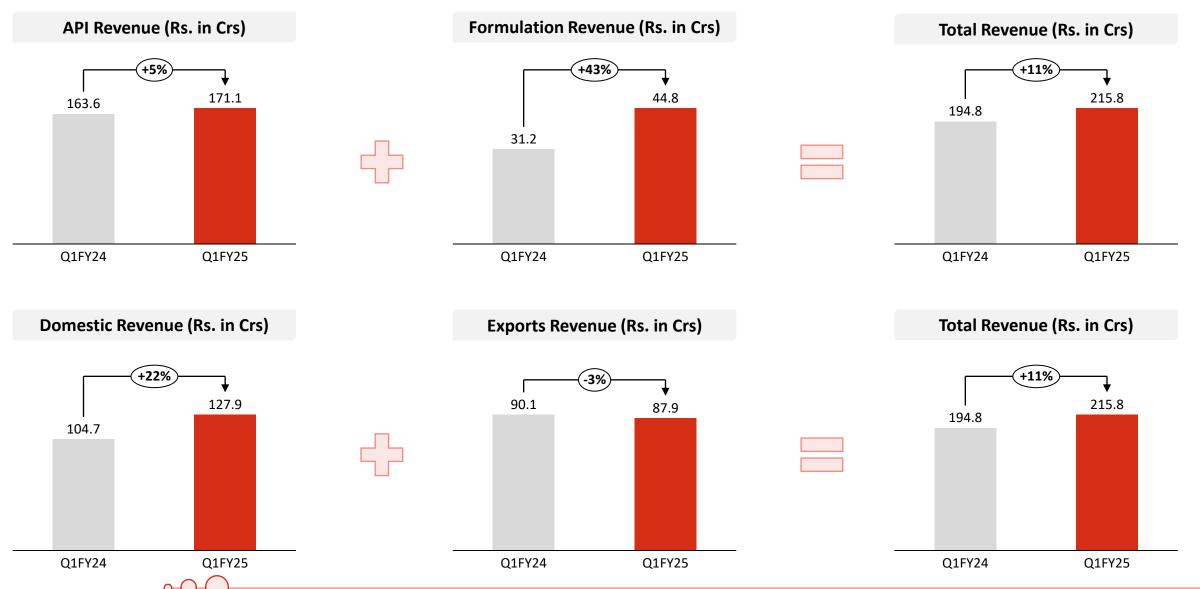


Q1 FY25 Key Financial Highlights

Q1 FY25 Segment wise Revenue Split (1/2)

CONCORD BIOTECH

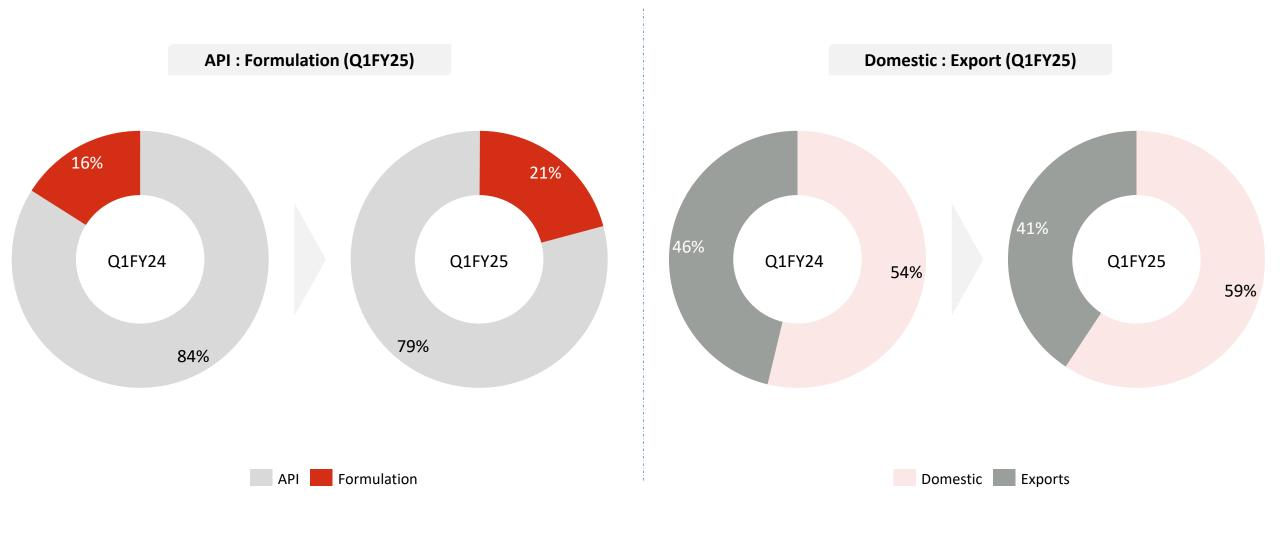




Q1 FY25 Segment wise Revenue Split (2/2)





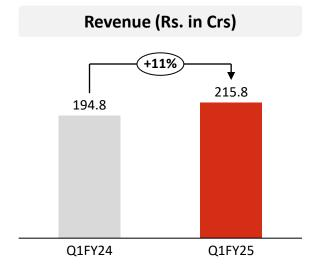


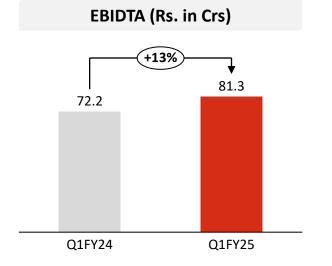
Q1 FY25 Consolidated Financial Highlights

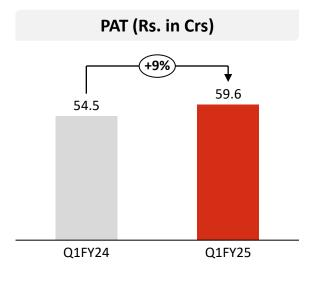
CONCORD BIOTECH

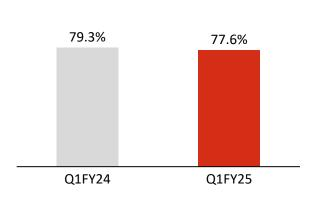
Biotech for Mankind..



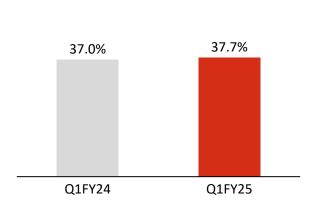




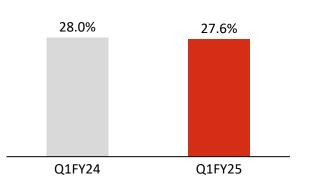




Gross Profit Margin (%)



EBIDTA Margin (%)



PAT Margin (%)

Q1 FY25 Consolidated Profit & Loss Account

CONCORD BIOTECH



Profit and Loss (Rs. in Crs)	Q1FY25	Q1FY24	Y-o-Y	FY24	FY23	Y-o-Y
Revenue from Operations	215.8	194.8	11%	1,016.9	853.2	19%
Cost of Goods Sold	48.3	40.4		229.2	180.2	
Gross Profit	167.5	154.4	8%	787.7	673.0	17%
Gross Profit Margin	77.6%	79.3%		77.5%	78.9%	
Employee Cost	31.7	28.3		123.0	110.3	
Other Expenses	54.6	54.0		233.1	219.4	
EBITDA	81.3	72.2	13%	431.6	343.3	26%
EBITDA Margin	37.7%	37.0%		42.4%	40.2%	
Depreciation	13.2	13.0		53.6	54.0	
Other Income	10.3	6.7		33.8	35.3	
EBIT	78.4	65.8	19%	411.7	324.6	27%
Finance Cost	0.2	0.8		2.6	4.5	
Share in Profit/(loss) in JV and Associates	1.4	6.0		3.4	2.0	
Profit before Tax	79.5	71.0	12%	412.6	322.0	28%
Tax	19.9	16.5		104.5	81.9	
PAT	59.6	54.5	9%	308.1	240.1	28%
PAT Margin %	27.6%	28.0%		30.3%	28.1%	
EPS	5.7	5.2		29.45	22.95	
	<u> </u>				_ 	<u> </u>



CONCORD BIOTECH

Management Commentary

Biotech for Mankind..





Ankur Vaid

Joint Managing Director &

Chief Executive Officer

Commenting on the Q1 FY25 performance of the company Mr. Ankur Vaid, Joint Managing Director & Chief Executive Officer for Concord Biotech Limited said,

Our revenues for Q1FY25 stood Rs. 215 crores, marking a 11% growth compared to same period last year. Our EBITDA margins for Q1FY25 stood at 38%, up by 63 bps on a Y-o-Y basis. Our formulation business has shown impressive growth of 43% compared to Q1FY24, indicating deeper penetration and acceptability of our products across markets. Our API business grew by 5% Y-o-Y, on account of lumpiness in the procurement pattern of large customers, however we are optimistic of re-coupling the sales in the full year.

Over the years, regulatory approvals from various global authorities have been instrumental in achieving this growth. Moving forward, our focus will be on deepening penetration in developed markets while expanding our presence in emerging market economies. We are confident that this strategy will enable us to increase our market share in both existing regions and new territories. Additionally, we are exploring opportunities in the CDMO business to further amplify our growth prospects.

Our commitment to R&D, which is core to our DNA, remains a strong pillar for success and we continue to develop new products, particularly in the critical areas of oncology, anti-infectives, and antibacterial treatments. We aim to commercialize 8-10 products over the next 3-4 years.

We remain optimistic about the growth trajectory of both segments. Our focus on consistent supply, innovation, and customer satisfaction continues to be the driving force behind our success and future growth.



Consolidated Balance Sheet

CONCORD BIOTECH



Assets (in Rs. Crs)	Mar-24	Mar-23	
Non - Current Assets	804.5	786.3	
Property Plant & Equipment's	571.7	592.5	
CWIP	211.5	172.7	
Intangible assets	0.3	0.2	
Right of use asset	3.3	0.3	
Investment accounted for using equity method	2.1	-	
Financial Assets			
Investments	0.0	0.1	
Other Financial Assets	5.0	10.2	
Other Non-Current Assets	8.0	7.6	
Income Tax Assets (Net)	2.7	2.7	
Current Assets	896.2	727.7	
Inventories	208.0	212.3	
Financial Assets			
(i)Investments	243.7	136.9	
(ii)Trade receivables	349.6	273.8	
(iii)Cash & cash equivalents and Bank Balance	47.0	43.4	
Other Financial Assets	19.4	36.6	
Other Current Assets	28.5	24.7	
Total Assets	1,700.7	1,514.0	

Equity & Liabilities (in Rs. Crs)	Mar-24	Mar-23
Total Equity	1,526.6	1,290.0
Share Capital	10.5	10.5
Other Equity	1,516.2	1,279.5
Non-Current Liabilities	31.9	32.1
Financial Liabilities		
(i) Borrowings	0.0	6.2
(ii) Lease Liabilities	1.9	0.2
Provisions	2.0	2.3
Deferred Tax Liabilities (Net)	28.1	23.4
Current Liabilities	142.2	191.8
Financial Liabilities		
(i) Borrowings	6.2	25.0
(ii) Trade Payables	94.4	93.8
(iii) Lease	1.6	0.1
(iv) Other Financial Liabilities	24.2	31.3
Other Current Liabilities	6.3	5.1
Current tax liabilities (Net)	5.5	9.0
Provisions	3.9	27.5
Total Equity & Liabilities	1,700.7	1,514.0



Abridged Cashflow Statement

CONCORD BIOTECH

-	\bigcirc	

Particulars (in Rs. Crs)	FY24	FY23	
Net Profit Before Tax	412.6	322.0	
Adjustments for: Non -Cash Items / Other Investment or Financial Items	37.4	46.6	
Operating profit before working capital changes	450.0	368.6	
Changes in working capital	-81.2	-52.3	
Cash generated from Operations	368.8	316.3	
Direct taxes paid (net of refund)	-103.3	-70.3	
Net Cash from Operating Activities	265.5	246.0	
Net Cash from Investing Activities	-154.6	-158.0	
Net Cash from Financing Activities	-99.2	-85.2	
Net Decrease in Cash and Cash equivalents	11.6	2.8	
Add: Cash & Cash equivalents at the beginning of the period	3.5	0.7	
Cash & Cash equivalents at the end of the period	15.1	3.5	





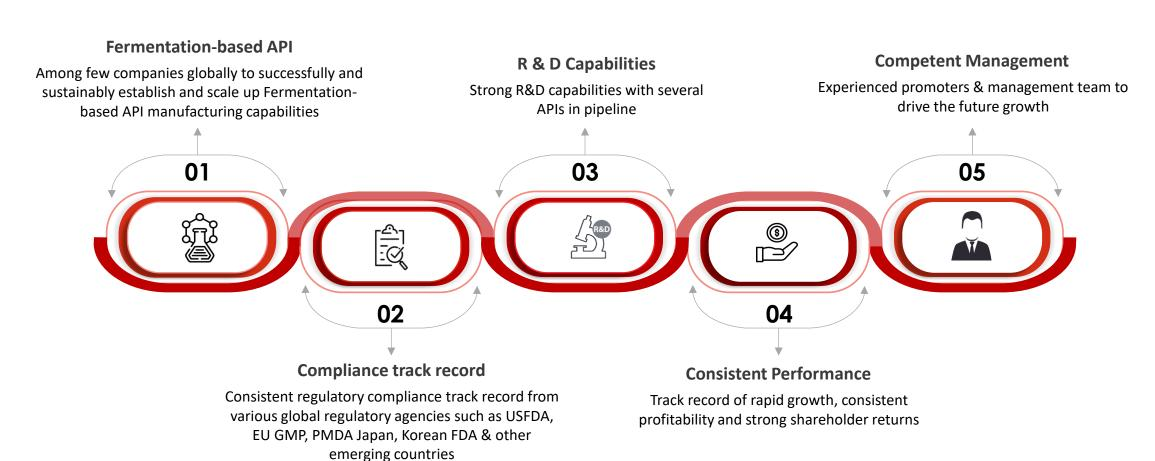
About Concord Biotech

CONCORD BIOTECH

Biotech for Mankind..



Concord Biotech Limited is a R&D driven biopharma Company that manufactures Active Pharmaceutical Ingredients (API) through fermentation & semi-synthetic process and finished formulations.



Founded in the year 2000, Concord has transformed from a single-product company to a broad-spectrum solution provider, offering products across diversified therapeutic segments.



Concord Biotech Business Snapshot

CONCORD BIOTECH

Biotech for Mankind..



Product Portfolio **30**

Fermentation- based APIs

135+

API DMF's

20%+

Market Share by Volume in 5 Molecules

Infrastructure

1250m³

Total Installed Fermentation Capacity

3

Manufacturing facilities located at Dholka, Valthera and Limbasi

~802 mn

Units Formulation Capacity

Customer/ Fillings 250+

Customer Across Geographies Presence in

70+

Countries

98

Approved Products for Formulations



Overview of API & Formulation

CONCORD BIOTECH

Biotech for Mankind..

API



One of the **leading global** developers and manufacturers of **Fermentation-based APIs**



Focus on Niche Fermentation API's with backward integration to KSM



Portfolio primarily includes immunosuppressant, Oncology, Anti-Infectives & Anti-Fungal APIs



Commercialization of Formulations segment in 2016 to capitalize on the **benefits of backward integration**



Operate through **B2B model** across regulated and emerging markets
For India Market, operate via **B2B & B2C**model



Currently manufacturing **Oral Solid Dosages** (tablets, capsules and oral suspension)
Foraying into **Injectables** with our upcoming facility



30 Fermentation APIs

>135
DMFs Filed

1,250m³ Fermentation Capacity



98
Approved Products

ANDA Approvals for 6 products from US FDA


~802 Mn
Units Capacity



State-of-the-art Manufacturing Facilities

CONCORD BIOTECH

Biotech for Mankind..



Unit I (API) – Dholka, Gujarat



- Operations commenced in year 2000
- Spread across 112,302 sqm
- Installed Capacity of 450m³

Unit II (Formulations) – Valthera, Gujarat



- Operations commenced in year 2016
- Spread across 94,826 sqm
- Installed Capacity of ~802mn units

Unit III (API) – Limbasi, Gujarat



- Operations commenced in year 2021
- Spread across 596,309 sqm
- Installed Capacity of 800m³

+ Upcoming
Injectable Facility



1,250m³

Total Installed Capacity



Zero Discharge Plants

All our facilities have effluent treatments plants (ETP) with Zero Discharge



PLI

Approved beneficiary of PLI Scheme focusing on fermentation-based APIs



~802mn

Formulation Capacity, Manufacturing facility for Injectables under construction



Audits

Successful Audits and Inspections by Global Regulators and Customers



Efficiency

Flexible Plant Configuration for high productivity and efficiency



Strong R&D Capabilities

CONCORD BIOTECH

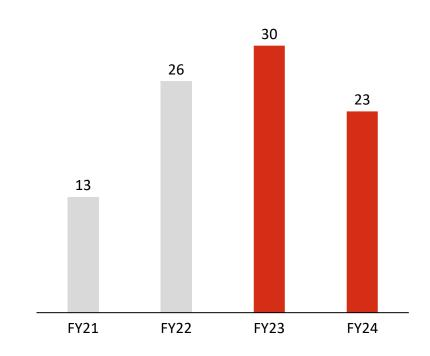
Biotech for Mankind..



R&D Initiatives:



Investments in R&D (in Crores)



173*

R&D Employee Strength

> 135

API DMFs

6/4

ANDA approved products/ PARA IV Approvals

22

Non-Infringing Processes

Robust pipeline of **more than 10 products** across different therapeutic segments of Oncology, Anti-Infectives & Anti-Fungal

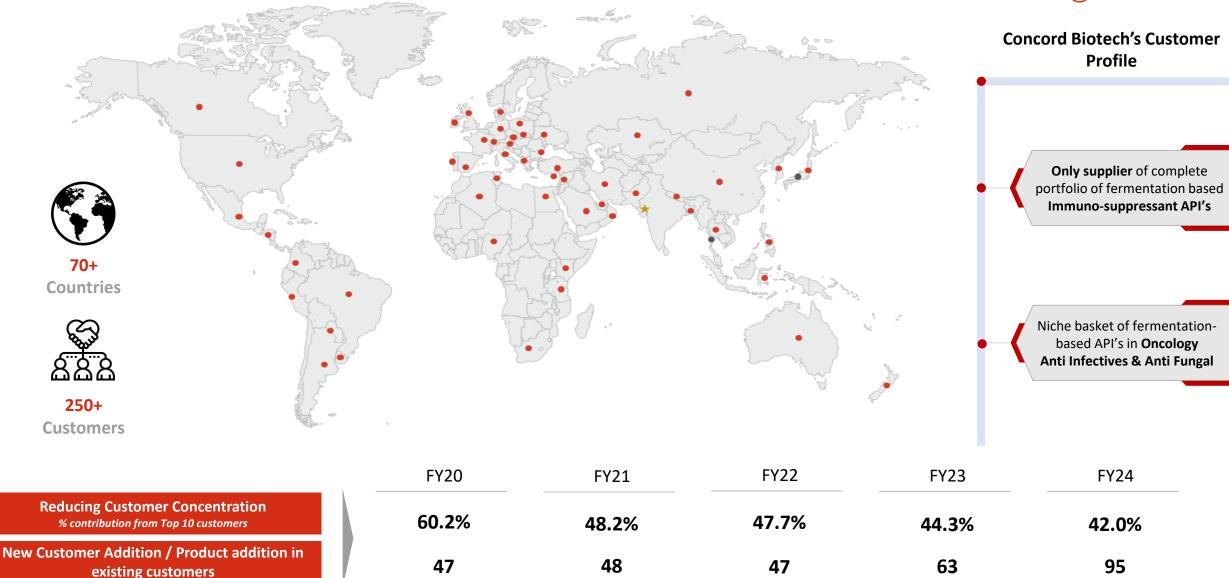


Diversified Customer Base

CONCORD BIOTECH

Biotech for Mankind..





Paving the Way for Sustainability

CONCORD BIOTECH

Biotech for Mankind..

-

Sustainable Manufacturing

Global Green Leadership

Environmental Conservation

Our Vision for Sustainability We envision a manufacturing process that prioritizes environmental sustainability, ensuring minimal negative impact.

With our unwavering commitment to sustainability, we aspire to become global leaders in green initiatives.

Concord Biotech firmly believes in the preservation and conservation of the environment.

Research & Development

Efficient Resource Management

Constant Improvement & Adaptation

The Path of Sustainability

Our scientists and engineers work tirelessly towards finding eco friendly alternatives and optimizing existing processes.

Through meticulous planning and innovative techniques, we optimize resource consumption, minimize waste generation, and ensure a sustainable approach to production

By staying abreast of the latest advancements and industry trends, we continually refine our practices to be at the forefront of sustainable technology

Key Highlights

Awarded Bronze Medal by EcoVadis





Received

ISO-14001:2015 & ISO-45001:2018

Certifications

Our Initiatives on Sustainability

- ✓ Corporate Social Responsibility
- ✓ Driving towards sustainable future
- ✓ Reduced ecological harm
- Improved water quality









Concord Biotech Limited Key Business Differentiators

Key Differentiators

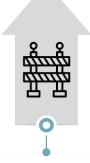
CONCORD BIOTECH

Biotech for Mankind..





Strong Presence across Fermentation value chain



High Entry Barriers



Market Leader in fermentation based Immunosuppressant API's

&

Focus on niche complex fermentation API's across multiple therapeutic areas



Wide product portfolio of niche formulations



Strong & Consistent Financial Track Record



Utilization & Capex to drive future growth

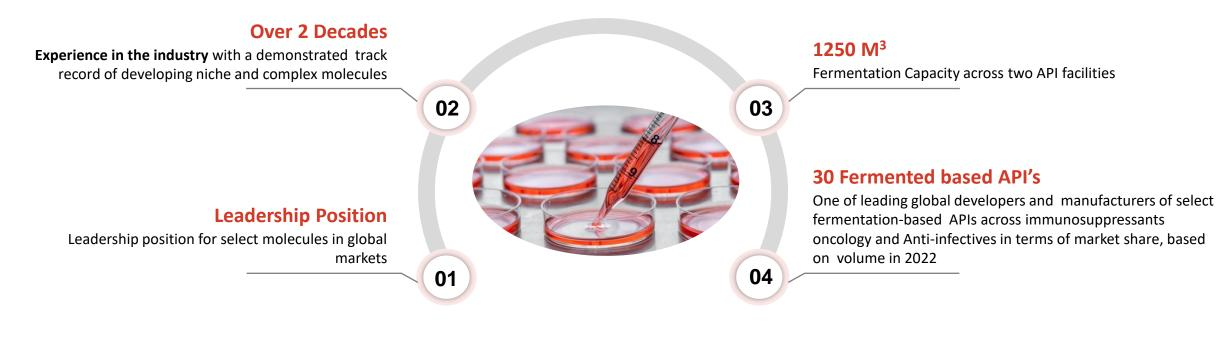


Strong Presence Across Complex Fermentation Value Chain

CONCORD BIOTECH

Biotech for Mankind..





Overview of Integrated Platform



R&D



Patents



Key Starting Material



API Manufacturing



Formulations



Marketing & Distribution

Allows to Cater to Customer Specific Requirements



Enhances Business Profile



Strengthens customer relationships



Creating Significant Entry Barriers

Biotech for Mankind..



Significant Entry Barriers



Complex Process & Technical Expertise



Operational Requirements (large scale fermenters)

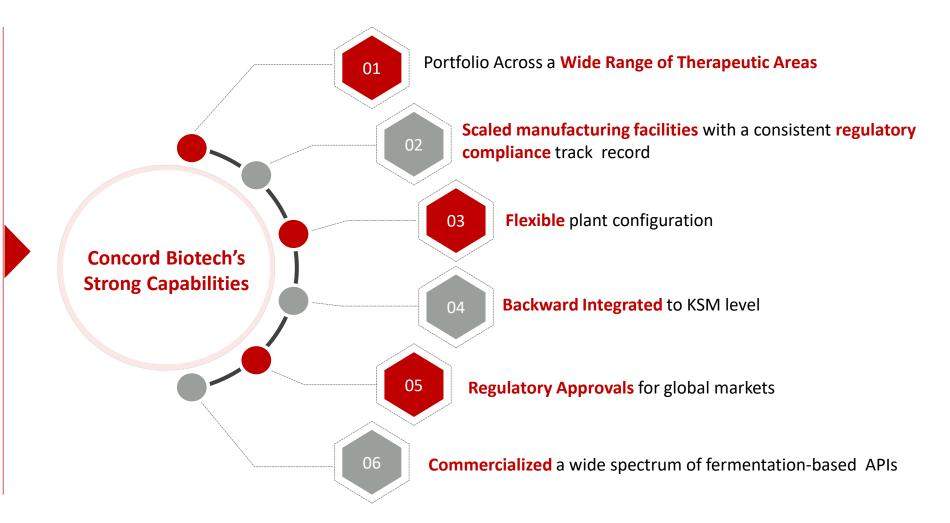


Capital Intensive Infrastructural Requirements



Long gestation Period

Complex technical capabilities, difficulties in scaling up operations and substantial capital investment required have resulted in **significant barriers to entry** in the fermentation-based API space



Wide Spectrum of Niche Fermented API's

CONCORD BIOTECH

Biotech for Mankind..



1 Immunosuppressant

- Tacrolimus
- Mycophenolate Mofetil
- Mycophenolate Sodium
- Cyclosporine
- Sirolimus
- Pimecrolimus
- Everolimus Premix 2%
- Voclosporin

2 Oncology

- Temsirolimus
- Everolimus
- Romidepsin
- Mitomycin
- Dactinomycin
- Staurosporin
- Midostaurin
- Everolimus Premix 9.09%

3

Anti-Bacterial

- Mupirocin
- Mupirocin Calcium
- Polymyxin B Sulphate
- Teicoplanin
- Vancomycin Hydrochloride
- Fidaxomicin



Anti-Fungal

- Anidulafungin
- Capspofungin Acetate
- Micafungin Sodium
- Amphotericin B
- Nystatin



- Lovastatin
- Pravastatin Sodium
- Enzymes



DMF Fillings Across Geographies

CONCORD BIOTECH

					000	
	Molecules	US	EU	Canada	Japan	China
Immuno- Suppressants	Tacrolimus	✓	✓	✓	✓	✓
	Mycophenolate Mofetil	✓	✓	✓	✓	✓
	Mycophenolate Sodium	✓	✓	✓		✓
	Cyclosporine	✓	✓	✓	✓	✓
S	Sirolimus	✓	✓		✓	
	Pimecrolimus	✓				
	Temsirolimus	✓				
	Everolimus	✓	✓	✓	✓	
logy	Romidepsin	✓				✓
Oncology	Mitomycin	✓	✓			
	Dactinomycin	✓				
	Midostaurin	✓				
Anti- Bacterial	Mupirocin	✓	✓	✓		✓
	Mupirocin Calcium	✓	✓	✓		
	Vancomycin Hydrochloride	✓	✓			
ers	Lovastatin	✓	✓			
Others	Pravastatin Sodium	✓	✓			



Wide Range of Formulation Product Portfolio for India Markets

CONCORD BIOTECH

Biotech for Mankind..



Critical Care

Antifungal



- Anicord[™]
- Micacord[™]
- CaspoconTM
 AmfoterolTM
- Picocord GR[™]
- Vorixia

Antibiotics



- Teicocord[™] Pobix™

 - - Tigicon™ Primataz™
- Vanogard Fosutrac™
- Muprevent[™] Cricolist
- Avycord[™]
- Aztecord™

Minocrit[™] Mepecon™

Clarinew[™]

Clinazest[™]

- Mepecon-SB[™]
- Nexmatch™
- Nexmatch Forte™

Plasma Products



- Gamaçon[™]
- Obulin¹

Nephrology & Organ Transplantation

Transplant & Immunology



- Tacrocord
- Mofecon®/S
- Mofecon OS®/mini
- Evercon
 Conimune
 ME
- Cyclograf ME
- Válocon[®]
- Conimab[®]

Chronic Kidney Disease



- Injecarb[™] • Milipro [™]
- Darbecon Nabosis[®] Epocord` Kalcord[®]
- Picatol TM Sevecord[®]
- Kanilev[™]_® Coniron
- CinacetValolog DSNoxiteine
 - Unuric

Plasma Products



- Conalb[®]
- Gammacord[®]

Rheumatology

Rheumatology & Immunology



- Adacord[™]
- Tacrocord[®] Mofecon[®]/S
- Mofecon OS[®]/mini
- Tofajoint ER
 Conimune ME
- Cyclograf ME
 Arthimide
- Conimab[®]
- Unuric[™]

Plasma Products



- Conalb[®]
- Gammacord[®]



Wide Range of Formulation Product Portfolio for Overseas Markets



Biotech for Mankind..



Regulated Markets

Product Name

Mycophenolate Mofetil Capsules



Mycophenolate Mofetil Tablets

Tacrolimus Capsules USP

ANDA Approval









Emerging Markets

Product Name

Mycophenolate Mofetil Capsules

Mycophenolate Mofetil Tablets

Mycophenolate Mofetil Suspension

Mycophenolate Sodium 180mg Tablets

Mycophenolate Sodium 360mg Tablets

Tacrolimus 0.5mg Capsules

Tacrolimus 1mg Capsules

Tacrolimus 5mg Capsules



Key Growth Drivers

CONCORD BIOTECH

Biotech for Mankind..



API



Expanding API Portfolio



Marketing existing APIs to new customers



Increasing wallet share with existing customers

Formulations



Expanding portfolio through own development & in-licensing



Launching new dosage forms including injectables



Expanding geographic reach in India, EMs and the US

CDMO



Leverage established fermentation platform, strong R&D, manufacturing and relationships with global players



Completed 2 CDMO projects and 1 under progress

Operational Efficiencies



Focus on process efficiency, operating leverage and product mix



